#### REPRODUCTIVE GENETICS AND WOMEN'S HEALTH

# Trends from over 85,000 genome-wide cell-free DNA tests

Jill Rafalko, Samantha Caldwell, Eyad Almasri, Erica Soster, Kimberly Fanelli, Vanessa Nitibhon Laboratory Corporation of America®, La Jolla, CA

Poster presented at the SMFM 41st Annual Pregnancy Meeting; 2021 January 25-30.



## Trends from over 85,000 genome-wide cell-free DNA tests

Jill Rafalko, Samantha Caldwell, Eyad Almasri, Erica Soster, Kimberly Fanelli, Vanessa Nitibhon Laboratory Corporation of America®, La Jolla, CA

AV4 to AV5 (p<.05)

#### I. OBJECTIVE

Genome-wide cell-free DNA (cfDNA) screening has been clinically-available in the United States since 2015. Here, we review over 85,000 consecutive clinical samples submitted for testing, spanning two versions of the laboratory assay.

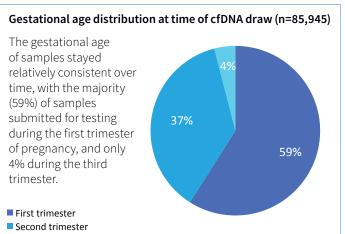
The current study analyzes testing trends from when genome-wide cfDNA analysis became available: assay version 4 (AV4) to assay version 5 (AV5).

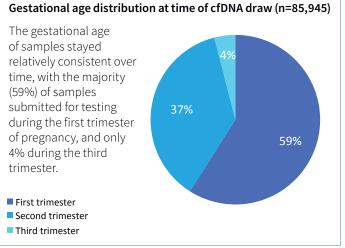
#### II. STUDY DESIGN

Maternal blood samples submitted for genome-wide cfDNA testing were subjected to DNA extraction, library preparation, and genome-wide massively parallel sequencing as previously described by Jensen et al.<sup>1</sup> Sequencing data were analyzed using a novel algorithm to detect aneuploidies and other subchromosomal events as described by Lefkowitz et al.<sup>2</sup>

Retrospective analysis of demographic information, laboratory reporting metrics, and positive screening results was performed for the overall cohort (n=86,902) and then samples were divided and analyzed by assay version (47,981 samples from AV4 and 38,921 samples from AV5).

#### III. RESULTS





#### Indication for testing (n=86,902) The indication for testing shifted from AV4 to AV5, with significantly fewer 90% advanced maternal 4% age (AMA) cases, and 80% significantly more cases with "no known 70% 4% high-risk indication". It is expected that, at 3% 60% least a portion of these cases in which a testing 50% indication was not provided may represent 40% screening in the average risk population. 30% 20% 10% Advanced maternal age Ultrasound finding ■ Abnormal serum screen Overall AV4 ■ Personal or family history ■ No known high-risk indication ■ Multiple indications ■ Other high-risk indication Statistically significant changes for all testing indications from


#### Average maternal age



The average maternal age of patients submitting samples for genome-wide cfDNA screening decreased significantly between assay versions, from 34.3 to 32.9 years.

\*Statistically significant decrease in average maternal age from AV4 to AV5 (p<.0001)

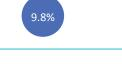
#### **Turnaround time**



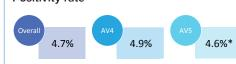
The average turnaround time for testing decreased significantly from 5.7 calendar days with AV4 to 3.4 calendar days with AV5.

\*Statistically significant decrease in turnaround time from AV4 to AV5 (p<.0001)

#### Average fetal fraction of reportable samples



#### Positivity rate



The overall positivity rate of genomewide cfDNA screening was 4.7%, with a statistically significant decrease in positivity rate from AV4 (4.9%) to AV5 (4.6%).

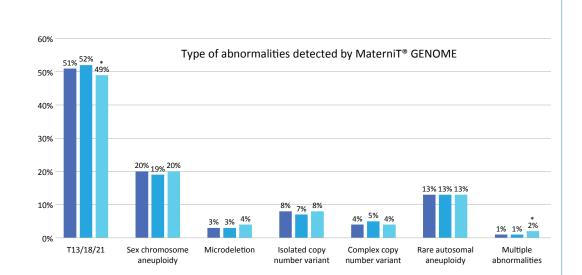
\*Statistically significant decrease in positivity rate from AV4 to AV5 (p<.05)

#### Type of positive findings

Only modest shifts in the distribution of positive findings were noted from AV4 to AV5, with 25% of abnormalities detected being unique to genomewide screening, consistent from AV4 to AV5.

\*Statistically significant change from AV4 to AV5 (p < .05)

■ Total (n=4121) AV4 (n=2336) AV5 (n=1785)



#### IV. CONCLUSIONS

Over 5 years of genome-wide cfDNA screening has seen a significant decrease in the average maternal age of patients tested, and an increase in patients screened with "no known high-risk indication". As the proportion of presumably average risk patients has increased, the positivity rate of testing has correspondingly decreased. However, the frequency of findings unique to genome-wide cfDNA screening has remained constant over time at 25%.3 Significant improvements in turnaround time have been seen from one assay version to the next.

#### **KEY POINTS:**

- From AV4 to AV5, genome-wide cfDNA screening has seen:
- A significant decrease in the average maternal age of patients tested
- A significant *increase* in the number of patients being screened with "no known high-risk indication", which may represent screening in the average risk population
- A significant decrease in positivity rate, likely due to the influx of presumably average-risk screening
- A significant decrease in test turnaround time
- After 5 years of testing, a consistent 25% of abnormalities identified by genome-wide cfDNA screening would have been missed by traditional cfDNA analysis.

#### V. REFERENCES

- 1. Jensen TJ, Zwiefelhofer T, Tim RC, et al. High-throughput massively parallel sequencing for fetal aneuploidy detection from maternal plasma. PLoS One. 2013;8(3):e57381. doi: 10.1371/ journal.pone.0057381. Epub 2013 Mar 6.
- 2. Lefkowitz RB, Tynan J, Liu T, et al. Clinical validation of a non-invasive prenatal test for genome-wide detection of fetal copy number variants. Am J Obstet Gynec. doi: http://dx.doi. org/10.1016/j.ajog.2016.02.03.
- $3. \ \ Boomer\ T, Soster\ E, Caldwell\ S, et\ al.\ Genome-wide\ cfDNA\ screening: Trends\ and\ lessons\ from\ >40,000\ samples.\ Poster\ presented\ at\ the\ 22nd\ International\ Conference\ on\ Prenatal\ Poster\ presented\ at\ the\ 22nd\ International\ Conference\ on\ Prenatal\ Poster\ presented\ at\ the\ 22nd\ International\ Conference\ on\ Prenatal\ Poster\ presented\ at\ the\ 22nd\ International\ Conference\ on\ Prenatal\ Poster\ presented\ at\ the\ 22nd\ International\ Conference\ on\ Prenatal\ Poster\ presented\ at\ the\ 22nd\ International\ Conference\ on\ Prenatal\ Poster\ presented\ at\ the\ 22nd\ International\ Poster\ presented\ at\ the\ 22nd\ Poster\ presente\ presente\ presented\ at\ the\ 22nd\ Poster\ presente\ pre$ Diagnosis and Therapy (ISPD); 2018 July 8-11; Antwerp, Belgium.



### Toll-free (within the US) 877.821.7266

www.integratedgenetics.com

Outside US: 858.202.9000 Fax: 858.202.9108

#### Domestic inquiries:

askSQNMCS@labcorp.com

#### International inquiries:

sqnm-internationalupdates@labcorp.com

#### MaterniT NIPT physician hotline:

877.635.7105 (within the US)

Laboratory Corporation of America 3595 John Hopkins Court San Diego, CA 92121









View short videos on genetic testing:

#### www.integratedgenetics.com/videos

Sequenom and Integrated Genetics are both brands of Laboratory Corporation of America® Holdings. Sequenom, Inc. is a wholly owned subsidiary of Laboratory Corporation of America Holdings. Sequenom Center for Molecular Medicine, LLC d/b/a Sequenom Laboratories, is a wholly owned subsidiary of Sequenom, Inc. Integrated Genetics is a brand used by Esoterix Genetic Laboratories, LLC, a wholly owned subsidiary of Laboratory Corporation of America Holdings.

